

13 October 2021 EMA/582623/2021 Human Medicines Division

## Monthly statistics report: September 2021

Medicinal products for human use (cumulative figures for the year to date)

This document provides current information related to the volume and evaluation of marketing authorisation and post-authorisation applications for medicinal products for human use received by the European Medicines Agency.

The purpose is only to provide ongoing factual information. Commentaries and analysis are provided in the Agency's annual reports.



© European Medicines Agency, 2021. Reproduction is authorised provided the source is acknowledged.

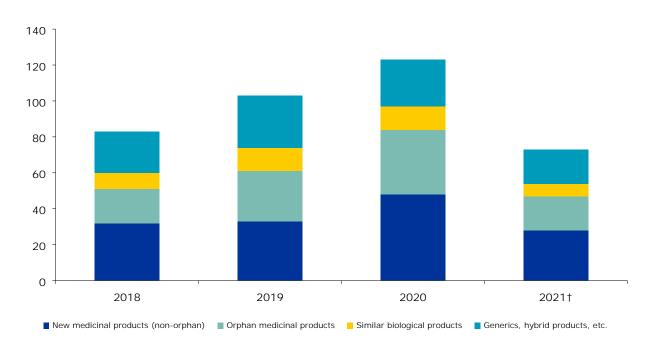
	2018		20	019	2020		2021†	
	Started	Finalised	Started	Finalised	Started	Finalised	Started	Finalised
Non-orphan medicinal products								
New products	31	34	33	31	46	39	28	27
Advanced-therapy medicinal products	1	0	0	0	1	0	0	0
Paediatric-use (PUMA) products	0	2	0	0	1	0	0	0
Well-established use, abridged, hybrid and informed consent products	5	6	12	8	10	7	6	2
Generic products	18	9	17	15	16	15	13	9
Similar biological products	9	15	13	5	13	12	7	7
Sub-total product applications	64	66	75	59	86	73	54	45
Orphan medicinal products <sup>♦</sup>								
New products	17	20	27	11	28	23	17	17
Advanced-therapy medicinal products	2	3	1	1	8	3	2	2
Total product applications	83	89	103	71	123	99	73	64

## Table 1. Pre-authorisation: Marketing-authorisation applications\*

\* Finalised applications exclude applications withdrawn prior to opinion.

<sup>†</sup> Figures for the current year are cumulative, year to date. Figures for preceding years are totals for the year.

These figures reflect the orphan status of the medicinal products at the time of the CHMP opinion. EMA's Committee for Orphan Medicinal Products (COMP) then assesses whether the orphan designation should be maintained.



## Marketing authorisation application evaluations started by type of application

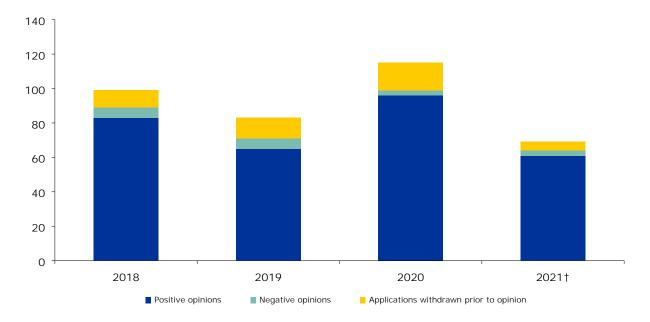
Table O	Dre outhoriosticm.	Outcome of the	avaluation of	i ma a ml (a tim a	authorication.	a mullion tin max
Table 7.	Pre-authorisation:	ourcome or me	evaluation of	markenno	aumonsation	abolications
	i i o additionioadioni		oranaation of	in an ite thing	additionioation	appnoatione

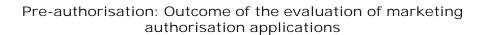
	2018	2019	2020	2021†
Positive opinions	83	65	96	61
Opinions recommending conditional **	1	8	13	10
Opinions under exceptional circumstances **	3	1	4	2
Negative opinions	6	6	3	3
Opinions after accelerated assessment**	4	3	6	2
Applications withdrawn prior to opinion	10	12	16	5
Re-examinations requested	5	4	2	3
Re-examination - Positive opinions	1	1	1	0

\* Applicants can request a re-examination. The first four rows present the outcome of the evaluation before a re-examination (or a re-consideration). The final row shows the number of changes from a negative to a positive opinion following a re-examination or a re-consideration.

\*\* Included in the figures for positive opinions.

<sup>†</sup> Figures for the current year are cumulative, year to date. Figures for preceding years are totals for the year.





## Table 3. Scientific services

	2018		2019		2020		2021†	
	Started	Started Finalised S		Started Finalised		Started Finalised		Finalised
Compassionate-use opinions	0	0	0	0	1	1	0	0
Art. 58 (WHO) scientific opinions	1	1	0	0	0	1	3	0
Opinions on ancillary medicinal substances in medical devices*	0	1	0	0	0	0	0	0
Plasma master file (includes initial certification, variations and annual re-certification)	19	18	17	21	21	20	15	16

<sup>\*</sup> Consultation in accordance with Council Directive 93/42/EEC concerning medical devices as amended by Directive 2000/70/EC as regards medical devices incorporating stable derivates of human blood or plasma and Directive 2001/14/EC.

Table 4	Post-authorisation:	Variations	renewals and	annual	reassessments
10010 11	i ost admonsation.	variations	i onowais ana	annaan	1003303311101113

	20	18	2019		2020		2021†	
	Started	Finalised	Started	Finalised	Started	Finalised	Started	Finalised
Type IA variations	3,433	3,347	3,886	3,849	3,993	3,925	2,941	2,951
Type IB variations	2,164	2,063	2,425	2,279	2,744	2,725	2,259	2,151
Type II variations	1,119	1,041	1,123	1,108	1,285	1,209	1,042	1,046
Extensions of marketing authorisation	20	19	27	19	37	29	20	24
Annual reassessments	22	22	25	23	23	24	19	16
Renewals*	90	101	107	85	98	118	88	71

\* Includes renewals of conditional marketing authorisations.

<sup>†</sup> Figures for the current year are cumulative, year to date. Figures for preceding years are totals for the year.

