

15 January 2020 EMA/20204/2020 Information Management Division

## Monthly statistics report: December 2019

Medicinal products for human use (cumulative figures for the year to date)

This document provides current information related to the volume and evaluation of marketing authorisation and post-authorisation applications for medicinal products for human use received by the European Medicines Agency.

The purpose is only to provide ongoing factual information. Commentaries and analysis are provided in the Agency's annual reports.



© European Medicines Agency, 2020. Reproduction is authorised provided the source is acknowledged.

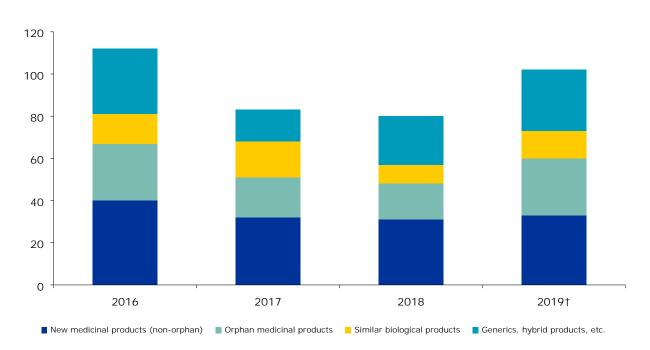
	2016		2017		2018		2019 <sup>†</sup>	
	Started	Finalised	Started	Finalised	Started	Finalised	Started	Finalised
Non-orphan medicinal products								
New products	40	28	32	33	31	34	33	31
Advanced-therapy medicinal products	0	0	0	1	1	0	0	0
Paediatric-use (PUMA) products	1	1	2	1	0	2	0	0
Well-established use, abridged, hybrid and informed consent products	7	5	5	6	5	6	12	8
Generic products	24	22	10	22	18	9	17	15
Similar biological products	14	7	17	14	9	15	13	5
Sub-total product applications	86	63	66	77	64	66	75	59
Orphan medicinal products <sup>\$</sup>								
New products	27	16	19	20	17	20	27	11
Advanced-therapy medicinal products	1	2	4	1	2	3	1	1
Total product applications	114	79	89	101	83	89	103	71

## Table 1. Pre-authorisation: Marketing-authorisation applications\*

\* Finalised applications exclude applications withdrawn prior to opinion.

<sup>†</sup> Figures for the current year are cumulative, year to date. Figures for preceding years are totals for the year.

\* These figures reflect the orphan status of the medicinal products at the time of the CHMP opinion. EMA's Committee for Orphan Medicinal Products (COMP) then assesses whether the orphan designation should be maintained.



## Marketing authorisation application evaluations started by type of application

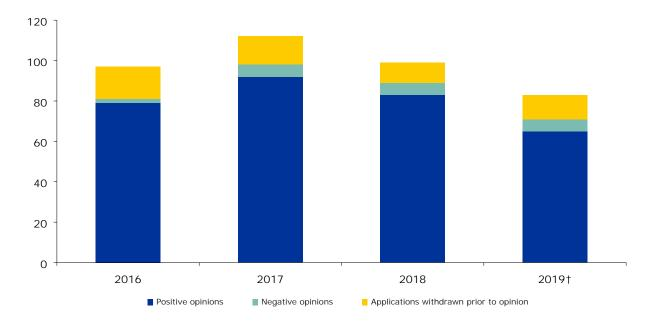
Table 2.	Pre-authorisation:	Outcome of t	he evaluation of	of marketing	authorisation	applications*
I GIOTO EI	i i o adamonioanoni	001001110 01 1		or man to thing	aattiiottoattiotti	appnoatione

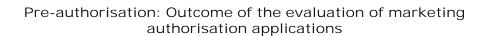
	2016	2017	2018	2019 <sup>†</sup>
Positive opinions	79	92	83	65
Opinions recommending conditional **	7	3	1	8
Opinions under exceptional circumstances **	1	2	3	1
Negative opinions	2	6	6	6
Opinions after accelerated assessment**	7	7	4	3
Applications withdrawn prior to opinion	16	14	10	12
Re-examinations requested	2	5	5	4
Re-examination - Positive opinions	2	0	1	1

\* Applicants can request a re-examination. The first four rows present the outcome of the evaluation before a re-examination (or a re-consideration). The final row shows the number of changes from a negative to a positive opinion following a re-examination or a re-consideration.

\*\* Included in the figures for positive opinions.

<sup>†</sup> Figures for the current year are cumulative, year to date. Figures for preceding years are totals for the year.





## Table 3. Scientific services

	2016		2017		2018		2019 <sup>†</sup>	
	Started	Started Finalised		Started Finalised		Started Finalised		Finalised
Compassionate-use opinions	0	0	0	0	0	0	0	0
Art. 58 (WHO) scientific opinions	0	1	1	0	1	1	0	0
Opinions on ancillary medicinal substances in medical devices*	0	0	2	1	0	1	0	0
Plasma master file (includes initial certification, variations and annual re-certification)	19	22	22	24	19	18	17	21

<sup>\*</sup> Consultation in accordance with Council Directive 93/42/EEC concerning medical devices as amended by Directive 2000/70/EC as regards medical devices incorporating stable derivates of human blood or plasma and Directive 2001/14/EC.

<b>T</b> I I 4					
Table 4.	Post-authorisation:	Variations,	renewals and	annual	reassessments

	2016		2017		2018		2019 <sup>†</sup>	
	Started	Finalised	Started	Finalised	Started	Finalised	Started	Finalised
Type IA variations	3,019	2,934	3,080	3,069	3,433	3,347	3,886	3,849
Type IB variations	2,000	1,988	2,054	1,975	2,164	2,063	2,425	2,279
Type II variations	1,185	1,131	1,133	1,116	1,119	1,041	1,123	1,108
Extensions of marketing authorisation	25	16	21	25	20	19	27	19
Annual reassessments	25	19	19	22	22	22	25	23
Renewals*	107	89	94	90	90	101	107	85

\* Includes renewals of conditional marketing authorisations.

